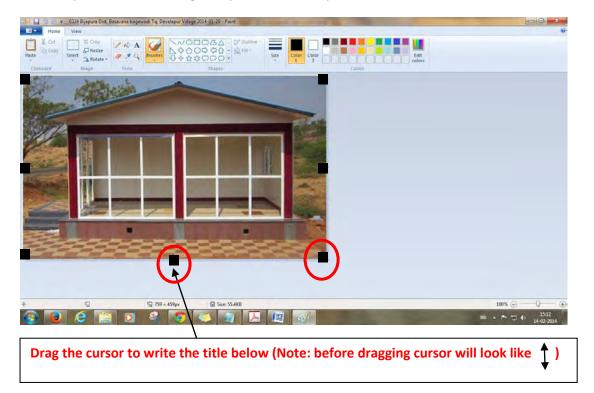
How to give title to image or Photo in MS Paint Software

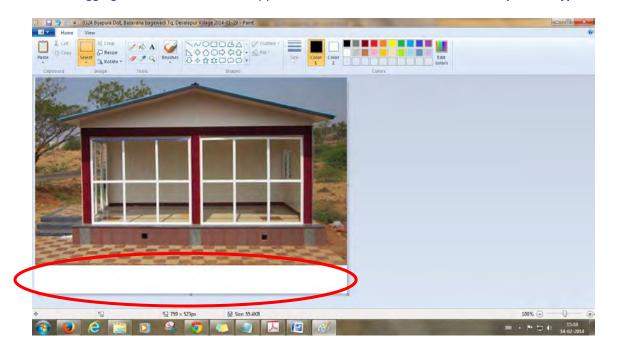
Please Note: Reduce the file size to around 75kb before giving title to image or photo. Guidelines on how to reduce image size kindly go downloads">www.kridl.gov.in->downloads link

Start --- > All Programs --- > Accessories --- > Paint

File -- > open -- > SELECT images or photo from computer

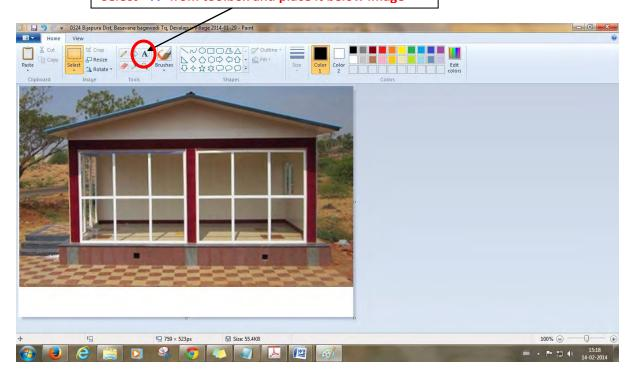


After dragging the cursor screen will appear as shown below with blank white space to type title.

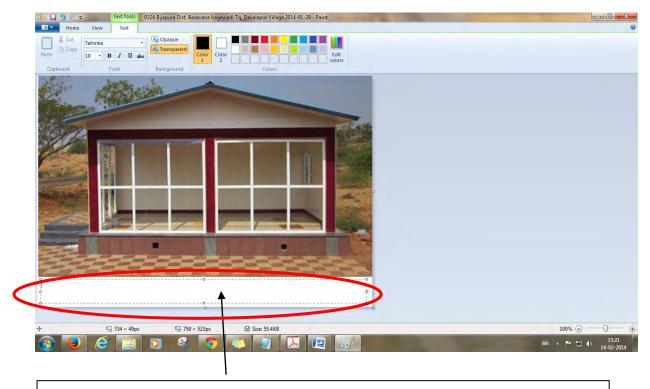


In order to type title, select A icon and place it on the white blank space below.

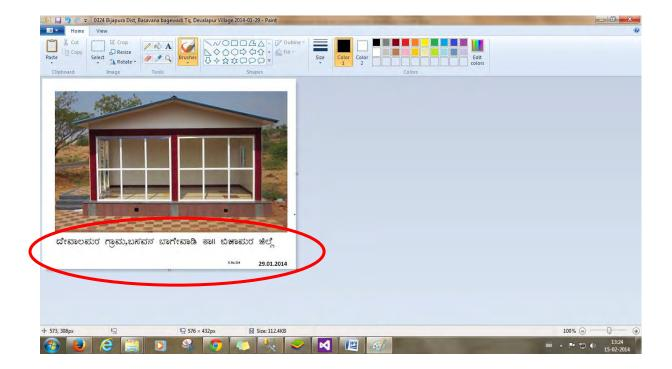
Select "A" from toolbox and place it below image



After Selecting "A" and drag it below image and screen will appear as shown below



Write title here as Village Name, Taluk Name, Dist Name and also mention SI No In RO List and date



> Finally **SAVE** the image